



















40 / 50



Built-In Toughness

Engineered to take a beating and still reliably perform in harsh environments so it's ready when you need it. Choose from more colors, thread types and hoses or choose the bare reel so you can customize it with your hose. You get a professional look, easier fit and better-performing equipment.

Extensive Hose Offering

Standard models come complete with factory-installed hoses on the reel. Large selection of optional reels to fit various applications.

Full-Flow Swivel

Maximize material flow with minimal pressure drop for faster fills to get more vehicles through your shop.

Rugged and Durable Body

Heavy-duty welded spool and ribbed frame for extra strength and toughness over the long haul.

Meets Worldwide Needs

Built standard with 90° elbow with NPT, BSPP or BSPT threads. 1-1/2 in models also include 2 in Victaulic[™]*-style groove. Accessories attach without the need for adapters.

Typical Applications

- · Heavy-duty truck dealers
- Fleet maintenance
- · Mining maintenance
- Public works garages
- Construction vehicle maintenance
- Heavy-duty mobile service trucks
- Agriculture
- Lube trucks

Typical Fluids Handled

- Petroleum- and synthetic-based oils (motor, gear and ATF)
- Diesel fuel
- Air
- Water
- Antifreeze
- Waste oil evacuation

| ec | chnical Specifications | | | | | | |
|----|--|--|--|--|--|--|--|
| | Operating Temperature Range | | | | | | |
| | Oil Reels – 1 inch | -20°F to 180°F (-28°C to 82°C) | | | | | |
| | All Other Reels | -40°F to 180°F (-40°C to 82°C) | | | | | |
| | Wetted Parts | Carbon steel, nickel plated cast iron, Buna-N rubber, FKM UHMWPE | | | | | |
| | Maximum Recommended Mounting Height | 15 ft (4.6 m) | | | | | |
| | Sound Pressure Level | 77.6 dB(A) | | | | | |
| | Sound Power Level | 86.8 dB(A) | | | | | |



How to Select an XD 40/50 Hose Reel

2 Ways to Order!

Option 1 - Reel with Hose

(Pages 246-247)


All models include the hose, hose guide and ball stop kit.



Option 2 - Bare Reel

(Pages 246-247)

Bare reel models do not include hose and ball stop kit.



Choose Your Accessories (Pages 248)



Hose Inlet Kit

A hose inlet is required for installation. They are appropriately sized for the hose reels based on type of fluid, hose size and pressure.



Support Arm

For additional support, add arm brackets to the reel. Required for overhead mounting applications.



Mounting Kit

Overhead mounting options available for XD 40 reels.



Large selection of hoses appropriately sized for the hose reels based on type of fluid, hose size and pressure.



Hose Inlet Kit

A hose inlet is required for installation. They are appropriately sized for the hose reels based on type of fluid, hose size and pressure.



Ball Stop Kit

When the ball stop comes in contact with the hose guide, the hose is prohibited from rewinding.



Support Arm

For additional support, add arm brackets to the reel. Required for overhead mounting applications.



Mounting Kit

Overhead mounting options available for XD 40 reels.











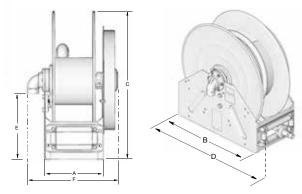












| Dimensions | | | | | | | | | | | |
|-------------------|-----------------------|---------------------|------------|-------------|------------|-------------|-------------|--|--|--|--|
| Model | Inlet/Outlet Size | Dimensions in (mm)* | | | | | | | | | |
| Model | NPT(F) | Α | В | С | D | Е | F | | | | |
| XD 4010 – Model 1 | 1 in/1 in | 11.83 (300) | 24 (610) | 26.13 (664) | 26.4 (671) | 10.91 (277) | 16.54 (420) | | | | |
| XD 4010 – Model 2 | 1 in/1 in | 11.83 (300) | 24 (610) | 26.13 (664) | 26.4 (671) | 10.91 (277) | 17.47 (444) | | | | |
| XD 5010 | 1 in/1 in | 11.83 (300) | 28.5 (724) | 30.13 (765) | 29.4 (747) | 10.91 (277) | 17.4 (444) | | | | |
| XD 5015 | 1-1/2 in/ 1-1/2 in | 11.83 (300) | 28.5 (724) | 30.13 (765) | 29.4 (747) | 10.91 (277) | 18.24 (463) | | | | |

^{*}For complete list of dimensions, see Graco product manual 3A2990.

Typical Mounting Configurations



XD Series Hose Reels

















40 / 50



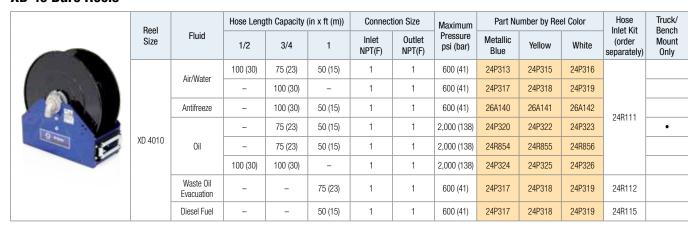
Ordering Information

XD 40 Reels with Hose

Includes hose, ball stop kit and hose guide. Required hose inlet kit sold separately.

| | Reel | Pagi | | Hose | | Connection Size | | Part Number by Reel Color | | | Hose Inlet Kit | Truck/Bench |
|--|---------|-------------------------|---------------|------------------|-----------------|------------------|-----------------------|---------------------------|--------|--------|-----------------------|---------------|
| | Size | Fluid | ID in (mm) | Length ft (m) | Inlet NPT(F) | Outlet NPT(M) | Pressure psi (bar) | Metallic Blue | Yellow | White | (Order Separately) | Mount Only |
| | | | 1/2 (13) | 100 (30) | 1 | 1/2 | 300 (21) | 24P327 | 24P328 | 24P329 | | |
| | | A:=AA/=+== | 3/4 (19) | 75 (23) | 1 | 3/4 | 300 (21) | 24P330 | 24P331 | 24P332 | - | |
| | | Air/Water | 3/4 (19) | 100 (30) | 1 | 3/4 | 300 (21) | 24P333 | 24P334 | 24P335 | | |
| | XD 4010 | | 1 (25) | 50 (15) | 1 | 1 | 300 (21) | 24P336 | 24P337 | 24P338 | | |
| HILL M. C. | | Antifreeze | 3/4 (19) | 100 (30) | 1 | 3/4 | 300 (21) | 24P984 | 24P985 | 24P986 | | |
| The State of the S | | Oil | 1/2 (13) | 100 (30) | 1 | 1/2 | 2,000 (138) | 24P339 | 24P340 | 24P341 | 24R111 | |
| | | | 3/4 (19) | 75 (23) | 1 | 3/4 | 1,500 (103) | 24P342 | 24P343 | 24P344 | | • |
| 120 | | | 3/4 (19) | 75 (23) | 1 | 3/4 | 1,500 (103) | 24R857 | 24R859 | 24R860 | | |
| | | | 3/4 (19) | 100 (30) | 1 | 3/4 | 1,500 (103) | 24P345 | 24P346 | 24P347 | | |
| | | | 1 (25) | 50 (15) | 1 | 1 | 1,275 (88) | 24P348 | 24P349 | 24P350 | | • |
| | | | 1 (25) | 50 (15) | 1 | 1 | 1,275 (88) | 24R861 | 24R862 | 24R863 | | |
| | | Waste Oil Evacuation | 1 (25) | 50 (15) | 1 | 1 | 250 (17) | 24P351 | 24P352 | 24P353 | 24R112 | |
| | | Diesel Fuel | 1 (25) | 50 (15) | 1 | 1 | 250 (17) | 24P354 | 24P355 | 24P356 | 24R115 | |

XD 40 Bare Reels



Remember to Order!























40 / 50

>>> Ordering Information

XD 50 Reels with Hose

Includes hose, ball stop kit and hose guide. Required hose inlet kit sold separately.

| | Reel | | Ho | se | Connect | tion Size | Maximum | Part Number by Reel Color | | | Hose Inlet Kit |
|---|-----------|-------------|---------------|------------------|-----------------|------------------|-----------------------|---------------------------|--------|--------|-----------------------|
| | Size | Fluid | ID in (mm) | Length ft (m) | Inlet NPT(F) | Outlet NPT(M) | Pressure psi (bar) | Metallic Blue | Yellow | White | (Order Separately) |
| | | Air/Mator | 1 (25) | 75 (23) | 1 | 1 | 300 (21) | 24P470 | 24P471 | 24P472 | |
| | | Air/Water | 1 (25) | 100 (30) | 1 | 1 | 300 (21) | 24P473 | 24P474 | 24P475 | 24R111 |
| | VD 5040 | Antifreeze | 1 (25) | 100 (30) | 1 | 1 | 300 (21) | 24P987 | 24P988 | 24P989 | |
| | XD 5010 | Oil | 1 (25) | 75 (23) | 1 | 1 | 1,275 (88) | 24P476 | 24P477 | 24P478 | |
| | | Diesel Fuel | 1 (25) | 75 (23) | 1 | 1 | 250 (17) | 24P485 | 24P486 | 24P487 | - 24R115 |
| 4 | | | 1 (25) | 100 (30) | 1 | 1 | 250 (17) | 24P488 | 24P489 | 24P490 | |
| | XD 5015** | Waste Oil | 1-1/4 (32) | 35 (11) | 1-1/2 | 1-1/4 | 200 (14) | 24P479 | 24P480 | 24P481 | _ |
| | | Evacuation | 1-1/4 (32) | 50 (15) | 1-1/2 | 1-1/4 | 200 (14) | 24P482 | 24P483 | 24P484 | |
| | | | 1-1/4 (32) | 35 (11) | 1-1/2 | 1-1/4 | 250 (17) | 24P491 | 24P492 | 24P493 | 24R117 |
| | | Diesel Fuel | 1-1/4 (32) | 50 (15) | 1-1/2 | 1-1/4 | 250 (17) | 24P494 | 24P495 | 24P496 | |
| | | | 1-1/2 (38) | 50 (15) | 1-1/2 | 1-1/2 | 150 (10) | 24P497 | 24P498 | 24P499 | |

^{**}Standard 2 inch Vitaulic™-style groove on inlet.

XD 50 Bare Reels

| | Reel | Doel | | Hose Length Capacity (in x ft (m)) | | | Connection Size | | Part Number by Reel Color | | | Hose Inlet Kit |
|-----|-----------|-------------------------|----------|------------------------------------|---------|-----------------|------------------|-----------------------|---------------------------|--------|--------|--------------------|
| | Size | Fluid | 1 | 1-1/4 | 1-1/2 | Inlet NPT(F) | Outlet NPT(F) | Pressure psi (bar) | Metallic Blue | Yellow | White | (order separately) |
| | | Air/Water | 100 (30) | - | - | 1 | 1 | 600 (41) | 24P455 | 24P456 | 24P457 | |
| | | Antifreeze | 100 (30) | - | - | 1 | 1 | 600 (41) | 26A143 | 26A144 | 26A145 | 24R111 |
| | XD 5010 | Oil | 75 (23) | - | - | 1 | 1 | 2,000 (138) | 24P458 | 24P459 | 24P460 | |
| | | Diesel Fuel | 100 (30) | - | _ | 1 | 1 | 600 (41) | 24P455 | 24P456 | 24P457 | 24R115 |
| (E | | | 75 (23) | - | - | 1 | 1 | 600 (41) | 24P464 | 24P465 | 24P466 | |
| XC | | Waste Oil Evacuation | - | 50 (15) | | 1-1/2 | 1-1/2 | 600 (41) | 24P461 | 24P462 | 24P463 | - |
| | XD 5015** | Discol Final | - | 50 (15) | - | 1-1/2 | 1-1/2 | 600 (41) | 24P461 | 24P462 | 24P463 | 0.454.47 |
| | | Diesel Fuel | _ | 50 (15) | 50 (15) | 1-1/2 | 1-1/2 | 600 (41) | 24P467 | 24P468 | 24P469 | 24R117 |

^{**}Standard 2 inch Vitaulic™-style groove on inlet.

Remember to Order!



Victaulic is a trademark of Victaulic Company of America.



XD Series Hose Reel Accessories

















40 / 50



>>> Ordering Information

Ball Stop Kits



| Part Number | Description |
|-------------|--|
| 237873 | Ball stop kit used for 3/4 in (19 mm) hose |
| 237874 | Ball stop kit used for 1 in (25 mm) hose |
| 24R060 | Ball stop kit used for a 1-1/4 in (32 mm) hose |
| 24R061 | Ball stop kit used for a 1-1/2 in (38 mm) hose |

Hose Guides



| Part Number | Description |
|-------------|---|
| 24R072 | Roller guide kit with bracket for XD 40 and XD 60 |
| 24R074 | Roller guide kit with bracket for XD 50 |

Support Arm Kits



| Part Number | Description |
|-------------|---------------------------|
| 24R076 | Support arm kit for XD 40 |
| 24R077 | Support arm kit for XD 50 |

Mounting Kit



| Part Number | Description |
|-------------|--|
| 237932 | Overhead or wall mounting kit for XD 40. Includes all parts needed for overhead mounting one reel. |

Hose Inlet Kits



| Part Number | Description |
|-------------|---|
| 24R111 | 1 in (25 mm) hose inlet kit for air/water and oil. 1,275 psi (88 bar), 1 in NPT hose inlet ID, 28 in (710 mm) long |
| 24R112 | 1 in (25 mm) hose inlet kit for waste oil evacuation. 250 psi (17 bar), 1 in NPT hose inlet ID, 28 in (710 mm) long |
| 24R115 | 1 in (25 mm) hose inlet kit for diesel fuel. 250 psi (17 bar), 1 in NPT hose inlet ID, 28 in (710 mm) long |
| 24R117 | 1-1/2 in (38 mm) hose inlet kit for diesel fuel. 150 psi (10 bar), 1.5 in NPT hose inlet ID, 28 in (710 mm) long |

Self-Adhesive Identification Label Set

| | - | 82 | - |
|------|------------|----|----------|
| 40 | | 50 | 400 |
| 22 | \$46.10.00 | 92 | ренлом |
| 2 | \$16.000 | 22 | CHROSE |
| - 62 | Bed 100 | 22 | MACHINE. |
| 2 | SAE SITE | 2 | SIGNA |
| ē. | See new | 0 | - 40 |

| Part Number | Description |
|-------------|---|
| 180698 | Set includes: 1 in x 5 in (25.4 mm x 127 mm) hose reels labels for Antifreeze, Water, SAE 5-40, SAE 10-40, SAE 20W, Hydraulic, Gear, SAE 10W, SAE 10-30, SAE 30W, Dexron, Air, Chassis, ATF |

Hose Identification Wraps

Vinyl hose wrap for easy identification of meter fluid

| | Part Number | Description |
|---------|-------------|-------------|
| Q GRACO | 17S659 | Red |
| O GRACO | 17S660 | Blue |
| O GRACO | 17S661 | Green |
| O anaca | 17S662 | Yellow |
| OGRACO | 17S663 | White |